

MIRAE ASSET HEALTHCARE FUND (MAHCF)

Sectoral/Thematic Fund - An open ended equity scheme investing in healthcare and allied sectors



Contents

- 1. Healthcare, Close to our lives
- 2. Healthcare: A growing opportunity
- 3. <u>Benchmark S&P BSE Healthcare Index</u>
- 4. About Mirae Asset Healthcare Fund
- 5. <u>Performance & Risk-o-meter</u>

Healthcare, Close to our life

Hyper tension

Healthcare is most important in modern society **Every 4**th **individual** in India aged above 18 years has hypertension

Diabetes

India has the worlds 2nd highest number of diabetic patients

4 Major non-communicable diseases (NCDs*)

Cardiovascular Diabetes Chronic Cancer
Disease Respiratory
Disease Stroke

Obesity

Age standardized obesity prevalence increased by 22% in the past 4 years

CVD* Death Rate

Cardiovascular diseases account for 45% of all NCD* Deaths

Non Communicable Disease toll

The probability of **dying from NCDs** between ages 30 and 70 years is **26%**

I. *CVD – Cardiovascular Diseases; NCD – Non Communicable diseases

II. Source: WHO report on Indian Health Statistics, International Diabetes Federation Report 2022, (latest available report and that no further report has been published after 2022)

Major segments in India's healthcare sector



Hospitals

Government (healthcare centres, district hospitals, general hospitals,) Private (nursing homes, mid-tier & top-tier private hospitals)



Pharmaceutical

Includes manufacturing, extraction, processing, purification & packaging of chemicals for use as medications for humans or animals.



Diagnostics

Comprises businesses & labs that offers analytical or diagnostics services, including body fluid analysis.



Medical equipment and supplies

Includes manufacturing medical equipment & supplies, e.g. surgical, dental, orthopaedic, laboratory instruments, etc.



Medical insurance

Includes health insurance & medical reimbursement facility, covering an individual's hospitalization expenses incurred due to sickness.



Telemedicine

Has enormous potential in meeting the challenges of healthcare delivery to rural & remote areas besides several other applications in education, training & management in the health sector.

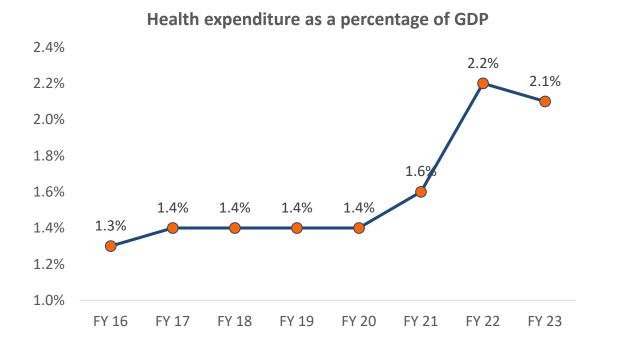
Healthcare: A Growing Opportunity

Growth Driver of Indian Healthcare Market

Financial Savings	1) 2) 3)	The cost of quality of medical procedures and services are low in India when compared to other competitors in the field India is delivering world-class care and treatment at lower costs, with savings of ~65-90% as compared to the US This confluence of highest quality and cost advantage makes India a unique and attractive destination for Medical Value Travel
Latest Medical Technology Systems	1) 2) 1)	Indian hospitals have invested in supportive technology and operative techniques and are constantly building on their expertise Advancements in robotic surgeries, radiation, cyber knife stereotactic options, IMRT/IGRT*, transplant support systems are widely available in India India is home to some of the most renowned hospitals that are well equipped with medical facilities which helps provide greater accuracy and a holistic well-being.
Traditional Therapies	1)	India is the focal point of Ayurveda, Yoga & Naturopathy, Unani, Siddha, and Homeopathy (Ayush), providing access to indigenous systems of medicine to patients to keep both the mind and body aligned, peaceful, and in perfect health
Fast-track Appointments	1)	Patients can get immediate treatments, with low waiting time compared to other countries, allowing prompt attention to the needs of the patients
Diversity Of Tourism Products	1)	India offers opportunities for Medical Value Travelers to combine their treatment with visits to tourist destinations

Growing expenditure of government

- The Government of India, in FY 2023-24 has hiked allocation to the Healthcare sector by nearly 13% against that of FY 2022-23.
- The Indian Government is focusing on two core drivers of improved healthcare: increasing the number of trained medical professionals and investing in research and development.
- The digital healthcare market in India is expected to reach US \$485 billion by 2024, driven by rising income, better health awareness, lifestyle diseases and increasing access to insurance and technology.



Government Initiatives

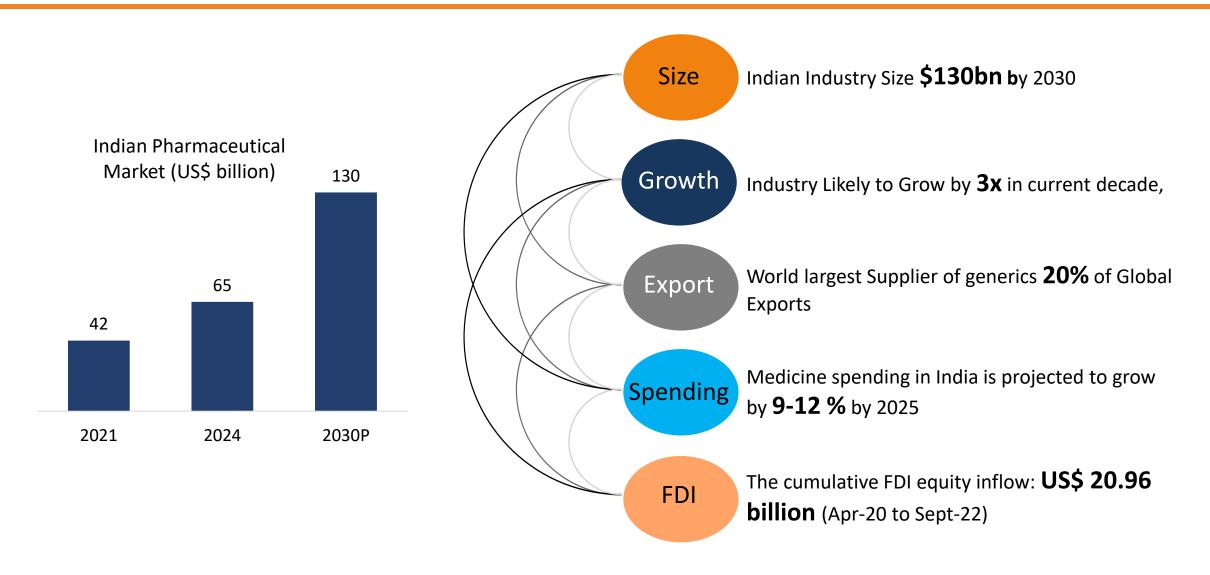
Strong support to industry growth, Build Pharma Park, R&D Centre

Encourage Foreign Direct Investment

Credit incentives for healthcare infrastructure

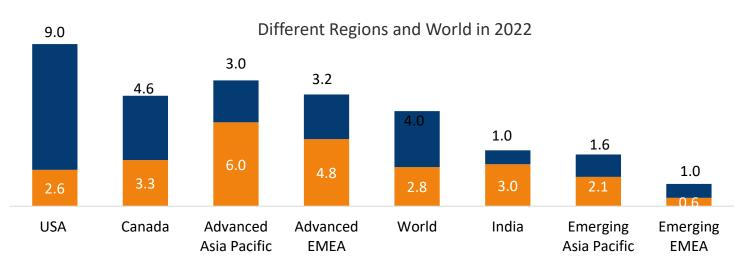
Establishment of 157 new nursing colleges, and focusing on creating healthcare facilities in tier 2 and tier 3 cities as well.

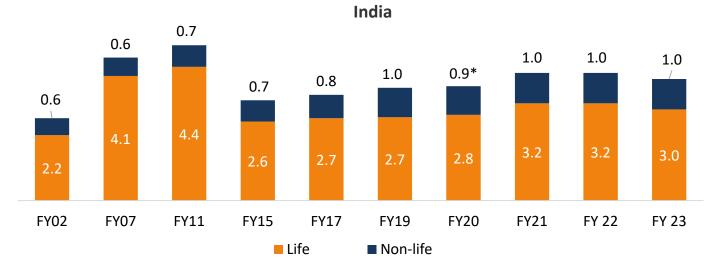
Sectoral Drivers - Pharmaceutical



Sectoral Drivers – Insurance

Insurance Penetration (%)





- India is the 9th largest Life Insurance market globally (10th largest in 2022)
- Increasing focus on fitness and health is driving innovation in health insurance products
- The general and health insurers have issued 266 Mn policies in FY 22, reporting an increase of 7.7%
- The Indian health insurance industry reported a growth of 26.3% in FY 22, making it the largest non-life insurance sub-segment with a market share of about 36%

Source: Invest India, data as on 31st March 2024.

Note: Insurance penetration is measured as ratio of premium to GDP

*Rounding off difference Source: IRDAI Annual report 2022-23 EMEA- Europe, the Middle East and Africa, GDP: Growth Domestic Product

Telemedicine

Major hospitals have adopted telemedicine services and entered into a number of PPPs.

Artificial intelligence

Al for keeping health records & providing best possible treatment to patients at the right time

Industry Trends

Robotic Surgeries

India's surgical robotics market is estimated to expand at a CAGR of 20% (2017-25) to hit the size of \$350 million by 2025

Mobile & Wearable Devices

approximately 2 million units sold in 2017, expected to reach 129 million units in 2030.

R&D and Digitalization will lead to

- Creating extreme winners and losers by industry
- Radically reshaping consumer to company interactions
- Transferring value to the consumer
- Dramatically lowering the cost base driven by technology/labor tradeoffs across "processes"
- Dislocating the "role of the worker"

10

Sectoral Drivers – Health Tourism

The segment is expected to grow to USD 13 Billion in coming years.

In 2017, India ranked 7th in the top 20 wellness tourism markets globally and 3rd in the top 10 wellness tourism markets in Asia-Pacific

According to estimates from the Ministry of Tourism, India witnessed 186,644 Foreign Tourist Arrivals (FTAs) for medical purposes in 2020, accounting for 7% of the total FTAs.



Health Tourism in India

- presence of world-class hospitals and skilled medical professionals
- low treatment costs in comparison with other countries
- superior quality healthcare
- credibility in alternative systems of medicine

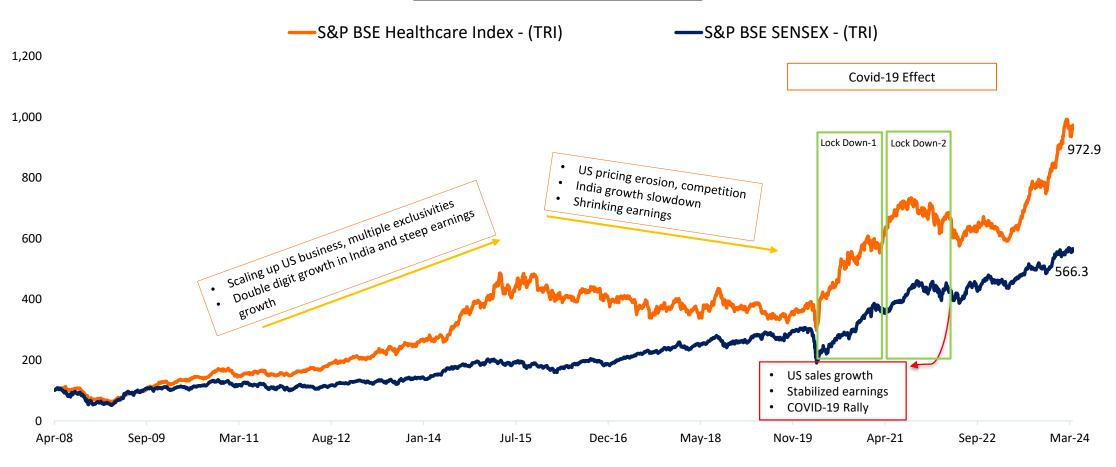
Comparison of prices of common medical procedures in India with other nations for Medical Value Travel (MVT)

Medical Procedure	India (US\$)	High* (US\$)	Low* (US\$)
Heart Valve Replacement	9,500	39,990	9,500
Heart Bypass	7,900	26,000	7,900
IVF Treatment	2,500	14,900	2,500
Angioplasty	5,700	17,700	4,200
Knee Replacement	6,600	17,500	6,600

Benchmark - S&P BSE Healthcare Index

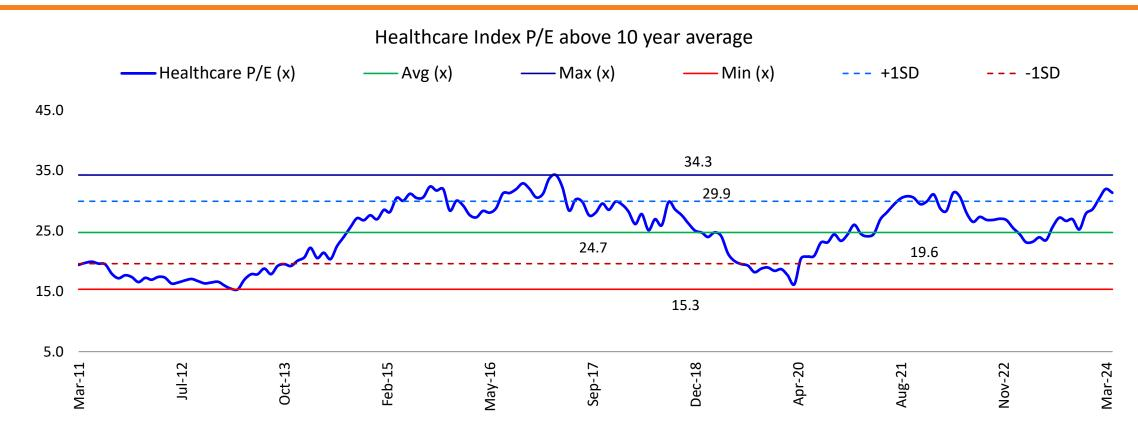
S&P BSE Sensex (TRI) & S&P BSE Healthcare Index (TRI)

Different Phases of Healthcare Sector



S&P BSE Healthcare Index has outperformed S&P BSE Sensex since inception.

Secular growth at reasonable valuations

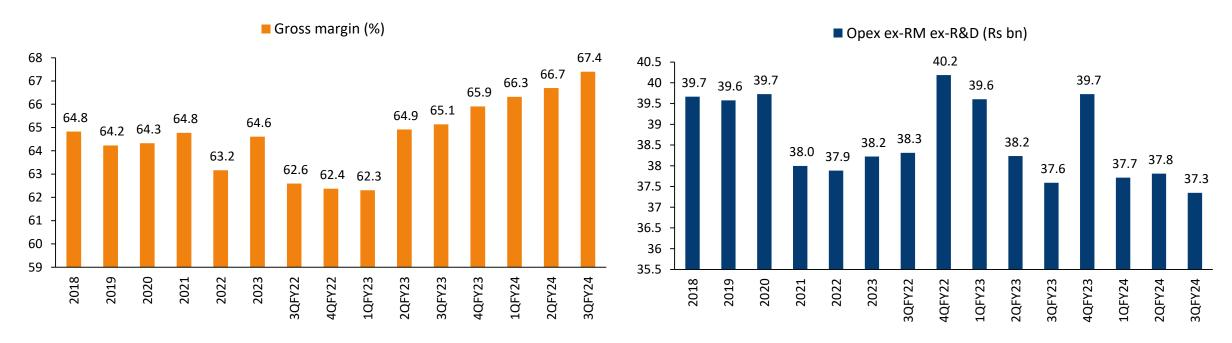


- 2008-14 traded at 11-20x: Companies ventured to global markets
- 2014-15 traded at 20-28x: Possible Benefits accruing from investments in US and strong USD vs INR
- 2018-20 de-rated to 15-20x: Challenges faced by the industry in the US
- Since FY 20-21 Benchmark has remained above historic Average

Source: Motilal research, Data as on 31st March 2024.

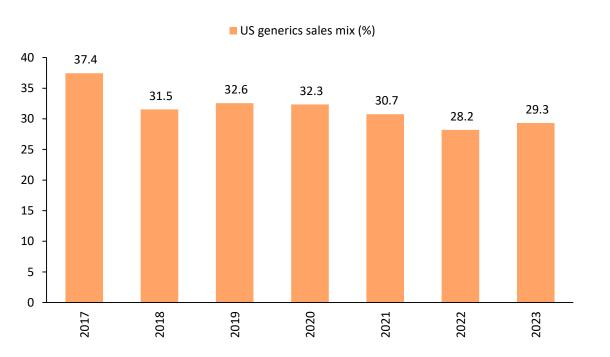
Short Term Outlook

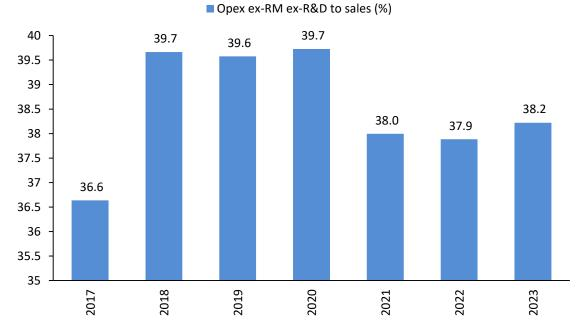
- Price pressure has seen moderation for the Pharma sector over the last one year in the US market, expect price erosion to remain moderate in the near term which could help stabilize the US market, which we have already started playing out over the last few quarters
- Raw material cost have also started to normalize, which can be seen in the gross margin improvement over the last few quarters and is expected to see further operating leverage and lower price erosion
- The pharma industry cost escalation seen in the past have normalized over the last few quarters which has helped better margin performance, we believe industry to sustain the current gross margins levels.



Long Term Outlook

- ☐ Diversification of export revenue from geographies other than US and other generic business
- Increasing focus on building branded generic business as they have more stable cash flows, via M&A or in-licensing opportunities
- ☐ India Pharma/Healthcare continues to focus on cost optimization
- On Regulatory inspections we continue to believe that the industry is now substantially better off in terms of compliance and also de-risked in case of any challenge





About Mirae Asset Healthcare Fund

Mirae Asset Healthcare Fund

(Sectoral/Thematic Fund - An open ended equity scheme investing in healthcare and allied sectors)

Investments in Fund

At least 80% investments in Pharma, Healthcare and allied sectors

Investment Framework[^]

Flexibility to invest across market capitalization and style Endeavour to maintain a concentrated portfolio of 30 – 40 stocks, in sectors like hospitals, diagnostics, specialty chemicals, medical equipment, insurance and other allied sub sectors

Why Mirae Asset Healthcare Fund?

Investing in stocks (across the market cap) benefiting either directly or indirectly from health care sector growth

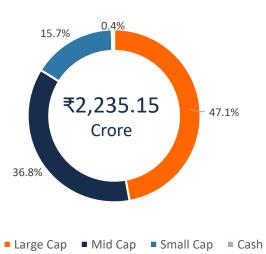
Fund Inception	<u>Category</u>	<u>Benchmark</u>		
2 nd July 2018	Pharma & Healthcare Fund	S&P BSE Healthcare Index (TRI)		
<u>Goal</u>	Ideal Investment Horizon	Risk Profile		
Wealth Creation	5+ Years	Very High Risk		

Fund Manager



Mr. Vrijesh Kasera

Net AUM of Fund



Source: Internal and AceMF. Data as on 31st March 2024.

[^]The investment Framework stated above may change from time to time without any notice and shall be in accordance with the strategy as mentioned in the Scheme Information Document of the scheme.

Portfolio Attributes



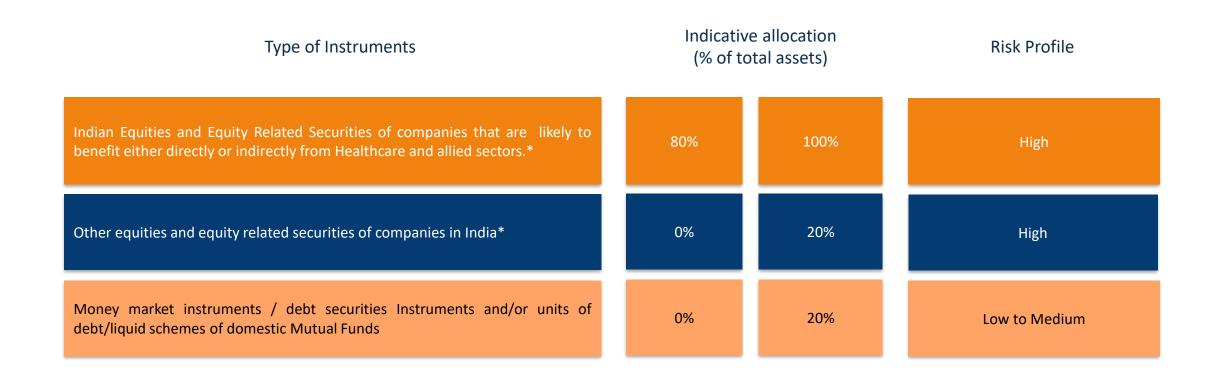
Total Number of Stocks	32
Portfolio Top 10 Holdings	% Allocation
Sun Pharmaceutical Industries Limited	14.92%
Cipla Limited	9.62%
Aurobindo Pharma Limited	8.25%
Dr. Reddy's Laboratories Limited	7.17%
Apollo Hospitals Enterprise Limited	6.34%
JB Chemicals & Pharmaceuticals Limited	4.61%
Krishna Institute Of Medical Sciences Limited	4.23%
Lupin Limited	4.20%
Gland Pharma Limited	4.10%
Torrent Pharmaceuticals Limited	3.83%
Others	29.53%

Sector Holdings	% Allocation
Pharmaceuticals & Biotechnology	76.53%
Healthcare Services	19.91%
Chemicals & Petrochemicals	1.78%
Insurance	1.35%

Source: Internal. Data as on 31st March 2024. Past performance and Portfolio may or may not be sustained in future.

[^]Pursuant to Clause 2.7 of Part IV of SEBI Master Circular dated May 19, 2023. the universe of "Large Cap" shall consist of top 100 companies, "Mid Cap" shall consist of 101st to 250th company, "Small Cap" shall consist of 251st and onwards companies in terms of full market capitalization.

Under normal circumstances, the asset allocation shall be as follows:



Investment in Securitized debt (excluding foreign securitized debt), if undertaken, would not exceed 20% of the net assets of the Scheme.

The Scheme may invest in repo/reverse repo in corporate bonds.

Note: Investment strategy stated above may change from time to time without any notice and shall be in accordance with the strategy as mentioned in the Scheme Information Document. please read the offer document to know in detail about the asset allocation

^{*}Equity and Equity related instruments include convertible debentures, equity warrants, convertible preference shares, equity derivatives etc. The Indian equities & equity related securities of companies includes those securities listed on stock exchanges in India and includes ADRs & GDRs.

The scheme can invest up to 50% of Net Assets of Scheme into equity derivatives instruments for the purpose of trading, hedging and portfolio rebalancing. However, the aggregate gross exposure to equity, derivatives, debt instruments and money market instruments will not exceed 100% of the net assets of the scheme.

Performance & Risk-o-meter

Mirae Asset Healthcare Fund – Lumpsum Report Card

	Returns(%)				
Period	MAHCF Scheme Benchmark*		Additional Benchmark**		
Last 1 year	54.78	54.78 61.27			
Last 3 years	18.39	18.79			
Last 5 years	23.92	20.32	15.10		
Since Inception	21.84	18.20	14.99		
Value of Rs. 10,000 invested (in Rs.) Since Inception*	31,139 26,163 22,3				
NAV in Rs. (as on 31 st March, 2024)	31.1390				
Index Value (as on 31 st March, 2024)	Index Value of Scheme benchmark is 40,284.17 and S&P BSE Sensex (TRI) is 1,12,993.50				
Date of allotment	02nd July, 2018				
Scheme Benchmark	*S&P BSE Healthcare Index (TRI)				
Additional Benchmark	**S&P BSE Sensex (TRI)				

Note: 1. Different Plans under the scheme has different expense structure. The reference and details provided herein are of Regular Plan - Growth Option. 2. Returns below or for 1 year are absolute returns, returns above 1 year are CAGR (Compounded Annualized Growth returns)

Fund manager: Mr. Vrijesh Kasera managing the scheme since July 02, 2018

For performance of schemes managed by Mr. Vrijesh Kasera, refer slide no. 24.

Past Performance may or may not be sustained in future. Source: Internal, Data as on 31st March 2024.

Mirae Asset Healthcare Fund – SIP Report Card

	Since Inception	5 Years	3 Year	1 Year
Total Amount Invested	6,70,000	6,00,000	3,60,000	1,20,000
MKT Value as on 31 st March, 2024	13,04,496	10,98,745	4,95,536	1,54,373
Fund Return (%)	23.93	24.47	21.93	57.30
Benchmark^ Returns (%)	22.94	24.31	25.12	67.24
Add. Benchmark* Return (%)	16.97	17.57	15.46	24.46

Past Performance may or may not be sustained in future.

Source: Internal, Data as on 31st March 2024.

The above table shows performance since inception for Mirae Asset healthcare Fund - Regular Plan - Growth Option. ^Benchmark: S&P BSE Healthcare index (TRI), *Add. Benchmark: S&P BSE SENSEX (TRI). For computation of since inception returns (%) the allotment NAV has been taken as Rs. 10.00.

The SIP returns are calculated by XIRR approach assuming investment of 10,000/- on the 1st working day of every month.

Performance of other funds managed by the same fund manager

		Returns (%)				
Scheme	Fund NAV Date of Allotment	1 Year	3 Year	5 Year	Since Inception	Value of Rs. 10,000 invested (in Rs.) Since Inception
Mirae Asset Aggressive Hybrid Fund (Formerly Mirae Asset Hybrid Equity Fund)		19.05	14.68	13.92	12.45	26,883
CRISIL Hybrid 35+65 - Aggressive Index*	26.883 29th July, 2015	18.39	14.11	14.17	12.21	26,415
S&P BSE Sensex (TRI)**		20.33	16.19	16.28	13.48	29,042
Mirae Asset Equity Savings Fund		14.0	11.0	11.5	11.5	17,291
Nifty Equity Savings Index*	17.291 18th Dec, 2018	12.4	9.5	10.0	9.9	16,127
CRISIL 10 Year Gilt Index**		7.8	3.2	5.8	5.9	13,362

Past Performance may or may not be sustained in future. Note: 1. Different Plans under the scheme has different expense structure. The reference and details provided herein are of Regular Plan - Growth Option, Source: Internal, Data as on 31st March 2024. *-Scheme Benchmark, **- Additional Scheme Benchmark

For computation of since inception returns (%) the allotment NAV has been taken as Rs. 10. In case, the start / end date of the concerned period is a non-business date (NBD), the NAV of the previous date is considered for computation of returns. Returns below or for 1 year are absolute returns, returns above 1 year are CAGR- Compounded Annualized Growth returns.

Mirae Asset Aggressive Hybrid Fund: Fund managers: Mr. Harshad Borawake (Equity Portion) (April 01, 2020), Vrijesh Kasera (Equity Portion) (Since April 01, 2020) & Mr. Mahendra Jajoo (Debt Portion) (since September 08, 2016)

Mirae Asset Equity Savings Fund: Fund managers: Mr. Harshad Borawake (since October 12, 2019), Mr. Vrijesh Kasera (since October 12, 2019), Ms. Bharti Sawant (since December 28, 2020) and Mr. Mahendra Jajoo (Debt Portion) (since December 17, 2018).

С

MIRAE ASSET HEALTHCARE FUND (MAHCF)

(Sectoral/Thematic Fund - An open ended equity scheme investing in healthcare and allied sectors)

PRODUCT LABELLING

Mirae Asset Healthcare Fund is suitable for investors who are seeking*

- · To generate long term capital appreciation
- Investments in equity and equity related securities of companies benefitting directly or indirectly in Healthcare and allied sector in India

*Investors should consult their financial advisors if they are not clear about the suitability of the product.





MIRAE ASSET EQUITY SAVINGS FUND (MAESF)

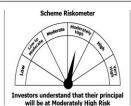
(Equity Savings Fund - An open ended scheme investing in equity, arbitrage and debt)

PRODUCT LABELLING

Mirae Asset Equity Savings Fund is suitable for investors who are seeking*

- · Capital appreciation and income distribution
- Investment in equity and equity related instruments, arbitrage opportunities and debt & money market instruments

*Investors should consult their financial advisors if they are not clear about the suitability of the product.





MIRAE ASSET AGGRESSIVE HYBRID FUND

(Aggressive Hybrid Fund - An open ended hybrid scheme investing predominantly in equity and equity related instruments)

PRODUCT LABELLING -

Mirae Asset Aggressive Hybrid Fund is suitable for investors who are seeking*

- · Capital appreciation along with current income over long term
- Aggressive hybrid fund investing predominantly in equities & equity related instruments with balance exposure to debt & money market instruments

*Investors should consult their financial advisors if they are not clear about the suitability of the product.





Disclaimers

Statutory Details: Trustee: Mirae Asset Trustee Company Private Limited; Investment Manager: Mirae Asset Investment Managers (India) Private Limited (AMC); Sponsor: Mirae Asset Global Investments Company Limited.

NSE Indices Ltd Disclaimer: NSE INDICES LIMITED do not guarantee the accuracy and/or the completeness of the Index or any data included therein and NSE INDICES LIMITED shall have not have any responsibility or liability for any errors, omissions, or interruptions therein. NSE INDICES LIMITED does not make any warranty, express or implied, as to results to be obtained by the Issuer, owners of the product(s), or any other person or entity from the use of the Index or any data included therein. NSE INDICES LIMITED makes no express or implied warranties, and expressly disclaims all warranties of merchantability or fitness for a particular purpose or use with respect to the index or any data included therein. Without limiting any of the foregoing, NSE INDICES LIMITED expressly disclaim any and all liability for any claims ,damages or losses arising out of or related to the Products, including any and all direct, special, punitive, indirect, or consequential damages (including lost profits), even if notified of the possibility of such damages

The information contained in this document is compiled from third party and publicly available sources and is included for general information purposes only. There can be no assurance and guarantee on the yields. Views expressed by the Fund Manager cannot be construed to be a decision to invest. The statements contained herein are based on current views and involve known and unknown risks and uncertainties. Whilst Mirae Asset Investment Managers (India) Private Limited (the AMC) shall have no responsibility/liability whatsoever for the accuracy or any use or reliance of such information. The AMC, its associate or sponsors or group companies, its Directors or employees accepts no liability for any loss or damage of any kind resulting out of the use of this document. The recipient(s) before acting on any information herein should make his/her/their own investigation and seek appropriate professional advice and shall alone be fully responsible / liable for any decision taken on the basis of information contained herein. Any reliance on the accuracy or use of such information shall be done only after consultation to the financial consultant to understand the specific legal, tax or financial implications.

Mutual fund investments are subject to market risks, read all scheme related documents carefully.

For further information about other schemes (product labelling and performance of the fund) please visit the website of the AMC: www.miraeassetmf.co.in

Please consult your financial advisor or mutual fund distributor before investing

